
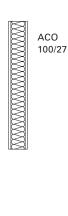
ACO





Surface Fine structure matt (standard), silk gloss, matt

Powder-coated 200 °C before assembly

Colours RAL Classic, RAL Design, NCS, VSR

Finishes Wood, stone, rust Pretreatment Ocean Line Plus possible

Model in combination with basic frame and MACO fittings (frame is notched at position of hinge). Notes

Model in combination with express hinge (please note frame overhang).

Thermal expansion (bimetal effect) Drain holes at bottom of frame



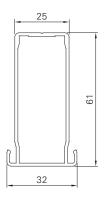








Frame profile



AR61-SE

Min./Max. dimensions Width: 280 to 800 mm

Height: 800 to 2500 mm

Weight Approx. 7 kg/m²

Frame profile $61 \times 32 \text{ mm}$ extruded aluminium profile

Centre Polystyrene rigid foam board with double-sided aluminium sheeting plus vertical beading

Stop bead Supplied loose, black or white rubber (depending on sash colour)

Corner connections Glued-in aluminium bracket with visible notch in the outer frame

Options Electric drive | Basic frame | Pre-installation | Catch