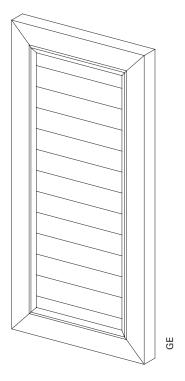
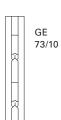
GE





Surface Fine structure matt (standard), silk gloss, matt

Powder-coated 200 °C before assembly

Colours RAL Classic, RAL Design, NCS, VSR

Finishes Wood, stone, rust Pretreatment Ocean Line Plus possible

Notes Drain holes at bottom of frame

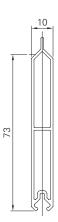




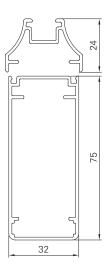




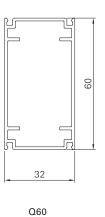
Centre



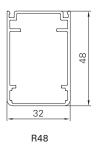
Frame profile



Horizontal cross-panel



GE



R75

Min./Max. dimensions Width: 225 to 600 mm

Height: 800 to 2500 mm

Weight Approx. 10 kg/m²

Frame profile 75×32 mm extruded aluminium hollow chamber profile Option R48 48×32 mm extruded aluminium hollow chamber profile Centre 73×10 mm extruded aluminium hollow chamber profile Clamp profile 24×35 mm extruded aluminium hollow chamber profile Horizontal cross-panel 60×32 mm extruded aluminium hollow chamber profile

Corner connections Glued-in aluminium bracket with visible notch in the outer frame

Options Pull catch | Turning lock | Pre-assembly | Gap and joint cover |

Protection against flashover | Rail end stop | Arrester for shutter with bracket

 ${\sf FSL-light} \mid {\sf Motorisation} \ {\sf MoveTronic}$