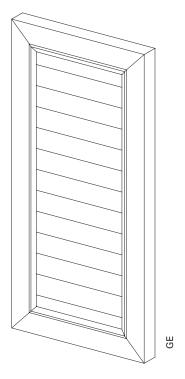
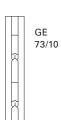
## GE





Surface Fine structure matt (standard), silk gloss, matt

Powder-coated 200 °C before assembly

Colours RAL Classic, RAL Design, NCS, VSR

Finishes Wood, stone, rust Pretreatment Ocean Line Plus possible

Notes Drain holes at bottom of frame

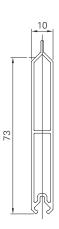






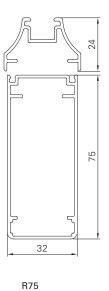


Centre

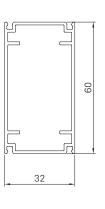


GE

Frame profile



Horizontal cross-panel



Q60

Min./Max. dimensions Width: 550 to 2200 mm

Height: 800 to 3000 mm

Weight Approx. 10 kg/m<sup>2</sup>

Corner connections Glued-in aluminium bracket with visible notch in the outer frame

Options Electric drive | Vertical cross-panel | Horizontal cross-panel